

Office of Community Planning and Development - Zoning Commission A pplication

| DATE: 3/22/2024  | FEE: \$ N/A  | ск#: <u>^//</u><br>ad, West Simsbury, С | APP#: 24-                          | .08  |
|--|--|---|------------------------------------|------|
| PROPERTY ADDRESS: 10   | 0 Old Farms Roa  | ad, West Simsbury, C                    | T 06092                            |      |
| NAME OF OWNER: Town  | of Simsbury, CT  |   |                                    |      |
| MAILING ADDRESS: 933   | Hopmeadow St.,   | , Simsbury, CT 06070                    | )                                  |      |
| EMAIL ADDRESS: ttyburs   | ski@simsbury-ct.   | .gov <sub>TEL</sub>                     | EPHONE # 860-408-4                 | 4682 |
| NAME OF AGENT: Thom  | as Tyburski, Dire  | govtel.ector of Culture, Parks          | and Recreation                     |      |
| MAILING ADDRESS:   |  |   |                                    |      |
| EMAIL ADDRESS:   |  | TEL                                     | LEPHONE #                          |      |
|  |  | LOT A                                   |                                    |      |
| Does this site have wetlands?  |  | Have you applied for a v                |                                    | □NO  |
| REQUESTED ACTION (PLE  | ASE CHECK APPROPRIA  | ATE BOX):                               |                                    |      |
| □ TEXT AMENDMEN □ SPECIAL EXCEPTI □ SITE PLAN APPRO □ □ PREL □ SIGN PERMIT □ | T: Please attach proposed cl ON: The applicant hereby re VAL: The applicant hereby IMINARY ☐FINA |   | Section  DMENT pursuant to Section |      |
| sets of folded plans, one (1) of Please send PDF digitals to jho             | completed application an oblis@simsbury-ct.gov.  | cany this <u>original signed and da</u> | project narrative must be          |      |
| Signature of Owner   | Date   | Signature of Agent                      | Date                               |      |
| Telephone (860) 658_3245   | **   | range simply at sore                    | 022 T T                            | C_   |

Telephone (860) 658-3245 Facsimile (860) 658-3206

www.simsbury-ct.gov

933 Hopmeadow Street Simsbury, CT 06070



Sign 33" x 138" x 8"

Base 18" x 144" x 12"

4" x 4" aluminum posts

Base dimensions will be changed by applicant to meet the 24" minimum height requirement per regulations.



Sign 33" x 138" x 8"



Base 24" x 144" x 12"


4" x 4" aluminum posts

Sign design revised 3/27/24 - modification to the base dimensions

Simsbury Farms Golf and Recreation Complex Entry Sign Replacement – 100 Old Farms Road, West Simsbury, CT



Pictures of existing Simsbury Farms entry sign





Dimensions of existing sign (main panels):

Length: 9' 8" Height: 2' 3"

**Total Square Feet: 21.7'** 

The new sign would be lit using existing ground flood lights.

# Peachtree City 64 FOAMCFAIL

ARCHITECTURAL ACCENTS & SIGN STRUCTURES



100% WHOLESALE FOAMCORE MONUMENT STRUCTURES

## Monument Signs

As Master Manipulators of Foam and the Innovator of the Foamcore Monument; we combine the Highest Quality of Materials with our exclusive Poly-Armor™ Hard Coat to provide you with a Superior Product that exudes Quality Craftsmanship.




Peachtree Standard Model 27

**Custom Monument** 



Peachtree Standard Wodel 13





Custom Monument


• Versatile & Long Lasting

- Precision Cut & Coated
- Lightweight
- Cost Effective
- Sprayed Stucco Finish
- Easy to Sell
- Easy to Install
- 5-year Guarantee



"The quality is superb." We don't even look at their competitors." -Wild Bill Betz, Wild Bill Signs

## The Anatomy of a N



## Monument Installation 101

Whether you are installing your sign on concrete or grass, our installation guide makes the process simple. No need for additional stabilizing equipment or messy adhesives.

#### You'll Need

√ Shovel √ Level √ Steel Pipe √ Ready Mix Cement √ Hole Digger/Auger √ Wheel Barrow √ Clean Tarp/Foam Blocks √ "Great Stuff" Expandable Foam

#### The Only Monument in the Industry Certified to Withstand 175 MPH Winds!

Step 1
Determine exact sign location.
Make sure sign is level.
Place sign down on soft surface
to protect face.





Align galvanized steel pipes with sign.
Slowly twist pipe into sign, while spraying expandable foam around perimeter of pipe.
Repeat process for remaining pipes.

Step 3
Dig post holes using a post hole digger or auger.



Step 4
Place sign into the holes in the ground.
Make sure surface is level.



Step 5
Slightly raise sign as you pour cement into the holes for permanent installation.



Be sure sign is sitting on solid surface.

\*OUR SIGNS ARE DESIGNED TO BE GROUND SUPPORTED\*

Modifications can be made to accommodate custom applications.

SEE OUR MONUMENT INSTALLATION VIDEO AT WWW.FOAMCRAFT.INFO

### **HOW TO CLEAN A FOAMCORE MONUMENT SIGN**





Water down all plants and shrubs to ensure that any over-spray from the bleach cleaning solution will be diluted and will not harm your plants.

For best results, pre-rinse the sign to remove loose dirt and grime. The sign should be "WET" before any cleaning solution is applied to the monument sign.

Clear the area of any debris, garbage, leaves, etc...

Gather your "sign cleaning kit" you will need: Sprayer (or garden hose), Bleach, Dish Detergent, Scrub Brushes a Bucket and a Measuring Cup

\*Foamcore monuments are not meant to be cleaned using a power washer. This method of improper cleaning will void your warranty.









Mix 3 parts water to 1 part bleach. Add a generous amount of mild dish detergent to the mixture.

Spray your cleaning mixture directly onto your pre-soaked sign and let sit for 3-5 minutes. The bleach will kill any mold on the sign.

"We recommend that you test a small area first to ensure no adverse reaction occurs between the bleach solution any special graphics such as vinyl, plastic or metal graphics

Fill a gallon bucket with a water & dish detergent mixture.

Use your scrub brush to scrub the entire sign surface to agitate the mold and dirt from the face of the monument.

The mold, dirt and grime should be easy to remove. Repeat the process for areas with excess dirt and mold.















Toll Free: 877.862.0840
Fax: 770.487.5408
Email: sales@foamcraft.info
Web: www.foamcraft.info

Cleaning your sign is easy!

Monument Signs Hand-Sculpted Faux Brick & Stone Accents Monument Graphics & More!